Division of Children and Family Services

August 28, 2012

Patrick O'Donnell, Clerk of the Legislature State Capitol, Room 2018 PO Box 94604 Lincoln, NE 68509

Dear Mr. O'Donnell:

Legislative Bill 820 of the 102nd Legislative Session of 2012 requires the IV-E Demonstration Committee to report on its activities to the Health and Human Services Committee on or before September 1, 2012.

The attached report provides a progress summary regarding committee activities to date. The report includes meeting agendas, minutes, and data from the meetings in June, July and August 2012.

Respectfully,

Thomas D. Pristow, MSW, ACSW, Director Division of Children and Family Services Department of Health and Human Services

Attachment



Division of Children and Family Services

| REPORT FOR: | Nebraska Legislature, Health and Human Services Committee |
|------------------|--|
| REPORT DATE: | September 1, 2012 |
| LEGISLATIVE BILL | LB 820, Sections 1, 2, & 3 |
| COMMITTEE NAME | IV-E Demonstration Project |
| CONTACT PERSON: | Sara Goscha, DHHS CFS Special Projects 402-471-8404 |

General Information

LB 820 requires the Department to appoint a IV-E Demonstration Committee. The committee shall review, report and provide recommendations regarding the application for a demonstration project to apply for a IV-E Waiver. This effort may include hiring a consultant. The committee will review the current Title IV-E participation and penetration rates, review strategies and solutions for raising Nebraska's participation rate and reimbursement for Title IV-E in child placement, case management, replacement, training, adoption, court findings, and proceedings and recommend specific actions for addressing barriers to participation and reimbursement. The committee shall create an implementation plan and time line for making application for a Title IV-E waiver. The Implementation plan shall support and align with the goals of the statewide strategic plan requirement in LB 821.

Progress Summary

The Nebraska Children's Commission appointed a voting member of the Commission to this committee, as a co-chair. Gene Klein, Executive Director of Project Harmony joined the IV-E Demonstration Project Committee on August 8, 2012.

The IV-E Demonstration Project Committee met on:

- June 21, 2012
- July 13, 2012
- August 8, 2012

Minutes are attached from each meeting.

The Nebraska Public Meeting Calendar is being used for meeting notices.

DHHS established public web pages for the Commission activity, and posts final minutes for this committee on-line. http://dhhs.ne.gov/Pages/childrenscommission.aspx

Two sub-committees were formed at the June 21 meeting. These sub-committees are addressing the IV-E Penetration Rate and the Implementation Plan. These sub-committees meet approximately once per month. A great deal of data has been compiled for the sub-committees to evaluate.

AFCARS data in graphs and penetration rate information is enclosed for review.

Issues

No issues have been brought forward to date.

Recommendations

Both sub-committees continue to develop recommendations regarding the penetration rate and waiver implementation and timeframe as defined in LB 820. The sub-committee recommendations will be shared with the larger committee in October and November. Recommendations will be forthcoming in future reports.

Attachments:

- 1. June 21, 2012 minutes, final
- 2. July 13, 2012, minutes, final
- 3. August 8, 2012, minutes draft
- 4. AFCARS data
- 5. Penetration Rate data

Attachment 1 Page **1** of **3**

1. Call to Order

Sara Goscha called the meeting to order at 9:00 am. An announcement of the placement of the Open Meetings Act Information was made.

2. Roll Call, Members Present:

Jim Blue Sara Goscha Kevin R. Nelson

Jerry Davis Judge Everett Inbody Bill Reay
Sarah Forrest Candy Kennedy Corey Steel
Vicky Weisz

Committee members absent: Sherri Dawson

Also in attendance: Scot Adams, Director of Behavioral Health, DHHS; Cynthia Brammeier, Special Projects, DHHS; and Kathie Osterman, Public Information Officer, DHHS.

3. Welcome and Introductions

Sara Goscha welcomed members to the Committee. Committee members made self-Introductions.

4. Approval of Agenda

A motion was made by Jerry Davis to approve the agenda as presented. Bill Reay seconded the motion. Voting yes: Jim Blue, Sara Goscha, Kevin R. Nelson, Jerry Davis, Judge Everett Inbody, Bill Reay, Sarah Forrest, Candy Kennedy, Corey Steel, Vicky Weisz. No opposition. Absent: Sherri Dawson. The motion carried.

5. Adopt Procedural Rules

A motion was made by Kevin Nelson to adopt Roberts Rules of Order for committee meetings. Sarah Forrest seconded the motion. Voting yes: Jim Blue, Sara Goscha, Kevin R. Nelson, Jerry Davis, Judge Everett Inbody, Bill Reay, Sarah Forrest, Candy Kennedy, Corey Steel, Vicky Weisz. No opposition. Absent: Sherri Dawson. The motion carried.

A motion was made by Jerry Davis to provide publication of public notice for future meetings using mail, or e-mail to committee members and the Nebraska public meetings calendar for the general public. Sarah Forrest seconded the motion.

Jerry Davis moved to amend the motion to include that DHHS issue a press release with future meeting dates, times and locations to print media. Sara Forrest seconded the motion to amend. Voting yes: Jim Blue, Sara Goscha, Kevin R. Nelson, Jerry Davis, Judge Everett Inbody, Bill Reay, Sarah Forrest, Candy Kennedy, Corey Steel, Vicky Weisz. Voting No: None. Abstaining: None. Absent: Sherri Dawson. The motion carried.

Voting yes on the original motion. Jim Blue, Sara Goscha, Kevin R. Nelson, Jerry Davis, Judge Everett Inbody, Bill Reay, Sarah Forrest, Candy Kennedy, Corey Steel, Vicky Weisz. Voting No: None. Abstaining: None. Absent: Sherri Dawson. The motion carried.

Nebraska Department of Health and Human services Children and Family Services IV-E Demonstration Project Committee Meeting Minutes Thursday, June 21, 2012 9:00 – 10:15 AM Hruska Law Center, 635 S. 14th St., Lincoln, NE

6. Presentation on open meetings / public records requirements

Sara Goscha, Special Projects Administrator for Children and Family Services, provided a presentation on the general guidelines for open meetings and public records requirements. By default a quorum for the committee is 6 members and for simple motions to carry, a majority of voting members present in the quorum is required.

7. Purpose of Committee

Sara Goscha presented information regarding the purpose of the committee, including the sections of LB 820 creating the committee and outlining committee tasks.

8. Background and Overview of IV-E Waiver

Sara Goscha presented two handouts: a power point presentation of IV-E requirements and components; and the Federal Memorandum outlining the IV-E Demonstration projects.

9. Creation of sub-committees:

a. IV-E Penetration Rate

A motion was made by Jerry Davis to establish the IV-E Penetration Rate Sub-Committee, seconded by Jim Blue.

A motion was made by Jim Blue to amend the motion to read that the IV-E Penetration Rate Sub-Committee include the following members: Vicky Weisz (Chair), Candy Kennedy, Cory Steel, Sarah Forrest, and Kevin Nelson; and may include outside subject matter expert members if permitted by Roberts Rules of Order and State Statute, which would be appointed by the Sub-Committee Chair. Sarah Forrest seconded the motion. Voting yes: Jim Blue, Jerry Davis, Sara Goscha, Candy Kennedy, and Sarah Forrest. Voting no: Kevin Nelson and Bill Reay. No abstentions. Absent: Sherri Dawson. The motion to amend carried.

Voting on the original motion, voting yes: Jim Blue, Sara Goscha, Kevin R. Nelson, Jerry Davis, Judge Everett Inbody, Bill Reay, Sarah Forrest, Candy Kennedy, Corey Steel, Vicky Weisz. No opposition. Absent: Sherri Dawson. The original motion carried.

A motion was made by Jerry Davis to appoint the following members to the IV-E Penetration Rate Sub-Committee: Vicky Weisz (Chair), Candy Kennedy, Cory Steel, Sarah Forrest, and Kevin Nelson. Kevin Nelson seconded the motion. Voting yes: Jim Blue, Sara Goscha, Kevin R. Nelson, Jerry Davis, Judge Everett Inbody, Bill Reay, Sarah Forrest, Candy Kennedy, Corey Steel, Vicky Weisz. No opposition. Absent: Sherri Dawson. The motion carried.

Nebraska Department of Health and Human services Children and Family Services IV-E Demonstration Project Committee Meeting Minutes Thursday, June 21, 2012 9:00 – 10:15 AM Hruska Law Center, 635 S. 14th St., Lincoln, NE

b. IV-E Waiver Implementation Plan

A motion was made by Kevin Nelson to create the IV-E Demonstration Project Implementation Plan and Timeline Sub-Committee. Sarah Forrest seconded the motion. Voting yes: Jim Blue, Sara Goscha, Kevin R. Nelson, Jerry Davis, Judge Everett Inbody, Bill Reay, Sarah Forrest, Candy Kennedy, Corey Steel, Vicky Weisz. No opposition. Absent: Sherri Dawson. The motion carried.

A motion was made by Kevin Nelson to appoint the following members to the IV-E Demonstration Project Implementation and Timeline Sub-Committee: Sara Goscha (Chair), Jim Blue, Sheri Dawson, Bill Reay, and Jerry Davis, and may include outside subject matter expert members if permitted by Roberts Rules of Order and State Statute, which would be appointed by the Sub-Committee Chair, Jerry Davis seconded the motion. Voting yes: Jim Blue, Sara Goscha, Kevin R. Nelson, Jerry Davis, Judge Everett Inbody, Bill Reay, Sarah Forrest, Candy Kennedy, Corey Steel, Vicky Weisz. No opposition. Absent: Sherri Dawson. The motion carried.

10. July 1 Report Draft approval

A motion was made by Bill Reay to approve the July 1 Draft report to the Children's Commission and the Legislative HHS Committee with two changes: 1) the fifth sentence should read "The committee shall create an implementation plan and time line for making application for a Title IV-E waiver." 2) Include sub-committee member names, seconded by Sarah Forrest Voting yes: Sara Goscha, Kevin R. Nelson, Jerry Davis, Judge Everett Inbody, Bill Reay, Sarah Forrest, Candy Kennedy, Corey Steel, Vicky Weisz. No opposition. Absent: Jim Blue, and Sherri Dawson. The motion carried.

11. Future Meeting Dates

Sara Goscha reviewed tentative future meeting dates with members. All meetings are scheduled in the Nebraska State Office Building - Lower Level A, Lincoln, NE.

- July 13, 9-11 AM
- August 8, 1-3 PM
- September 7, 9-11 AM
- October 10, 9-11 AM
- November 16, 9-11 AM
- The November meeting may be moved to November 8 due to scheduling conflicts. Sara will re-schedule the meeting and share the information as soon as possible.

12. Future Reports due:

Sara Goscha reviewed future report deadlines of September 15, November 1, and the final report on December 15, 2012

13. Adjourn

Kevin Nelson moved to adjourn the meeting at 10:15 am. Bill Reay seconded the motion. The meeting was adjourned at 10:15 am.

Nebraska State Office Building, Lower Level A Lincoln, Nebraska

1

1. Call to Order

The meeting was called to order by Sara Goscha at 9:04AM. An announcement of the placement of the Open Meetings Act Information was made. A public copy of the agenda is posted at the back of the room.

Roll Call

Committee members present:

Jerry DavisJudge InbodyBill ReaySarah ForrestCandy Kennedy-GoergenCorey SteelSara GoschaKevin NelsonVicky Weisz

Absent: Jim Blue, Sheri Dawson

DHHS Staff: Sue Adams, Cynthia Brammeier

- 3. Sara Goscha welcomed members.
- 4. Jim Blue joined the meeting at this time.

5. Approval of Agenda

Jerry Davis moved to accept the agenda as presented, Kevin Nelson seconded the motion. Voting Yes. Jim Blue, Jerry Davis, Sarah Forrest, Sara Goscha, Kennedy-Goergen, Kevin Nelson, Bill Reay. Absent: Sheri Dawson.

6. Public Comment: None.

7. Old Business

- a. Report from sub-committees:
- IV-E Penetration Rate Vicky Weisz
 Vicky presented a written report of reports the sub-committee is evaluating, and a request for new reports of unduplicated case information from the Department.

Sarah Forrest moved to request data for the Sub-Committee, from the Department, within 30 days; Candy Kennedy-Goergen seconded the motion. Voting Yes: Jim Blue, Sarah Forrest, and Candy Kennedy-Goergen. Voting No: Sara Goscha, Kevin Nelson, Bill Reay., Abstaining: Jerry Davis. The motion failed.

Kevin Nelson moved to submit the Sub-Committee's data request to the Department for delivery by the next meeting, or DHHS to make an estimate of when the data can be delivered at the next meeting, Sara Goscha seconded the motion. Voting yes: Jerry Davis, Sara Goscha, and Kevin Nelson. Voting No: Bill Reay. Abstaining: Jim Blue, Sarah Forrest, and Candy Kennedy-Goergen. The motion failed.

Kevin Nelson moved to submit the Sub-Committee's data request to the Department for delivery by the next meeting, or DHHS to make an estimate of when the data can be delivered at the next meeting. Sarah Forrest seconded the motion. Voting Yes: Jim Blue, Jerry Davis, Sarah Forrest, Sara Goscha, Candy Kennedy-Goergen. Voting No: Bill Reay. The motion passed.

2

IV-E Waiver Implementation Plan (Sara G.)
 Sara reported on the Implementation Plan sub-committee progress to date.
 Reports being used are the existing AFCARS data, the Federal Report for 2008-2011 will be available in August and will be utilized. Evidence Based Practices were discussed and sub-committee members are reviewing those with a good fit.

8. New Business

Lincoln, Nebraska

The Committee's July 1 Report to the Legislature was submitted on June 27, a copy was provided to the committee.

The June and July minutes will be included on the August agenda for approval.

9. <u>Next Meeting</u>: The next meeting is scheduled for August 8, 1-3 pm, in the Nebraska State Office Building, Lower Level Room A.

10. Adjourn

Kevin Nelson moved to adjourn the meeting at 10:20AM, Jerry Davis seconded the motion. The meeting was adjourned at 10:20AM.

Wednesday, August 8, 2012, 1:00 PM CST

Nebraska State Office Building, Lower Level A

Lincoln, Nebraska p. 1 of 2

1. Call to Order

Sara Goscha called the meeting to order at 1:03pm. An announcement was made regarding the placement of the Open Meetings Act information in the back of the room. An agenda and packet were provided for the public in the back of the room.

An announcement was made that Gene Klein, from Project Harmony, has been appointed as a new member and Co-Chair, by the Nebraska Children's Commission,.

2. Roll Call, Present:

Jim BlueSara GoschaKevin NelsonJerry DavisJudge Everett InbodyBill ReaySheri DawsonCandy Kennedy- GoergenVicky Weisz

Sarah Forrest

Absent: Gene Klein Corey Steel

Staff Present: Cynthia Brammeier, DHHS John Danforth, Probation

Kathie Osterman, DHHS

3. Agenda

Kevin Nelson moved to accept the agenda as presented; it was seconded by Jerry Davis. Voting Yes: Jim Blue, Jerry Davis, Sarah Forrest, Sara Goscha, Candy Kennedy-Goergen, Kevin Nelson, Bill Reay. No abstentions. Absent: Gene Klein. The motion carried.

4. Approval of Minutes

a. June 21, 2012 Meeting Minutes

Jerry Davis moved to accept the June 21, 2012 minutes as presented, it was seconded by Jim Blue. Voting Yes: Jim Blue, Jerry Davis, Sarah Forrest, Sara Goscha, Candy Kennedy-Goergen, Kevin Nelson, Bill Reay. No abstentions. Absent: Gene Klein. The motion carried.

b. July 13, 2012 Meeting Minutes

Kevin Nelson moved to accept the July 13, 2012 minutes as presented, it was seconded by Sarah Forrest. Voting Yes: Jim Blue, Jerry Davis, Sarah Forrest, Sara Goscha, Candy Kennedy-Goergen, Kevin Nelson, Bill Reay. No abstentions. Absent: Gene Klein. The motion carried.

5. Public Comment

Sarah Helvey, Nebraska Appleseed, presented written information regarding a child welfare forum on Thursday September 13, 2012, 1-4pm. The Annie E. Casey Foundation will present information on Evidence Based Practices. The target audience is the Children's Commission, the IV-E Committee and other stakeholders. Registration is available at http://neappl.es/sparcrsvp.

6. Old Business

a. IV-E Penetration Rate: Vicky Weisz, Lead, indicated no meeting had taken place this month and they had no report. Data requested in July was provided on Friday August 3. This material was included in the meeting packet for today's meeting, and sent electronically to the committee.

p. 2 of 2

- b. IV-E Waiver Implementation Plan: Sara Goscha, Lead, provided graphs and tables of data being evaluated by the sub-committee.
 - a. Trends in Entries, by age group, Removal reasons by age Group, Entry by Ethnicity, Age & Race, Entry & Exit Numbers, Re-entries, Out of Home Trends, Permanency, Absence of Maltreatment within 6 months, Poverty by County, Out of Home Care by County, and National comparisons of similar categories.
 - b. The sub-committee is evaluating the 10 Program Improvement Policies for the Waiver. These are listed in ACF-CB-IM-12-05, Issued 5/14/12. Specific Items of interest are #2 Addressing Health & Mental Health Needs of Children in Foster Care; and #10 Establishment of Specific Programs to Prevent Foster Care Entry or Provide Permanency.
 - c. The sub-committee is considering a target population of children under 2, & parents with substance abuse or alcohol related issues within 12 months. On the Structured Decision Making Risk Assessment Tool, this is Items #6 (youngest child under/over 2), & #12 (Primary caregiver has past or current alcohol or drug problem). Data will be analyzed to determine the number of cases this involves.
 - d. Differential Response may be supported by the Waiver.
 - e. Evidence Based Practices will be evaluated once the population and target is determined. Fidelity to the EBP will be critical.
 - f. Flexible funding has helped other states with Waiver efforts.

7. New Business

Lincoln, Nebraska

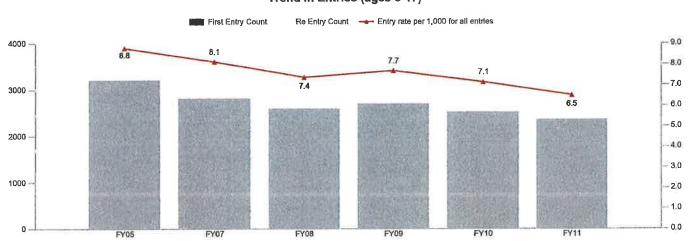
- a. The final July 1 Report to the Legislature was emailed to the committee
- b. A September 1, 2012 draft report to the Legislature was distributed to the committee. It was moved by Kevin Nelson to accept the preliminary report to the legislature as presented and described with attachments of meeting materials, it was seconded by Jerry Davis. Voting Yes: Jim Blue, Jerry Davis, Sarah Forrest, Sara Goscha, Candy Kennedy-Goergen, Kevin Nelson, Bill Reay. No abstentions. Absent: Gene Klein. The motion carried.
- 8. Next Meeting: September 7, 2012, 9AM, NSOB LL-A

9. Adjourn

Bill Reay moved to adjourn the meeting at 1:45pm, Kevin Nelson seconded the motion. The meeting was adjourned at 1:45pm.

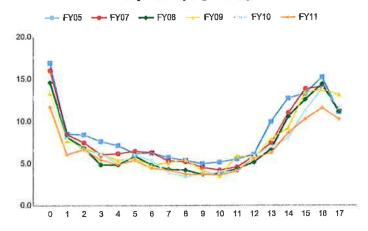
Nebraska Entries to Care

Trend in Entries (ages 0-17)

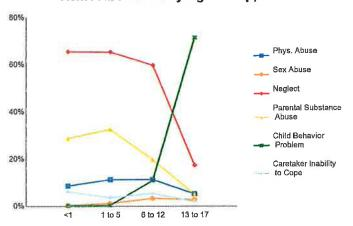


Entries by Age

Entry Rate by Age Group

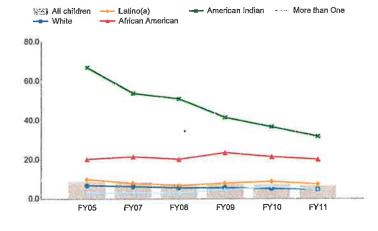


Removal Reason by Age Group, FY11

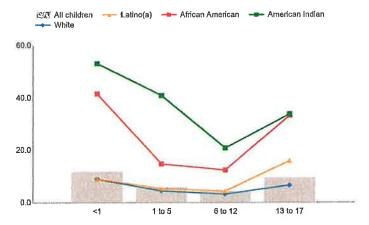


Entries by Race

Entry Rate by Race / Ethinicity (ages 0-17)*



Entry Rate by Race and Age, FY11*



^{*} Trends are presented for racial/ethnic groups with at least 30 children entering care. Trends by race/ethnicity and age are presented for groups with at least 10 children entering care.

3/7/2012

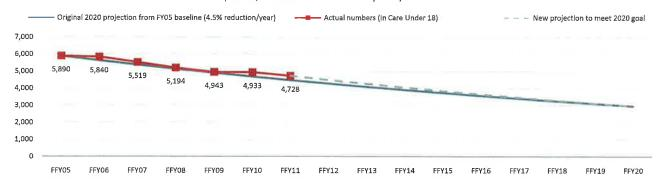
Produced by Data Advocacy

State:

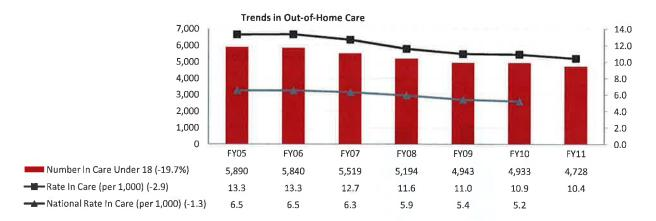
Nebraska State In Care Rank: 30

Overall Progress Towards 2020



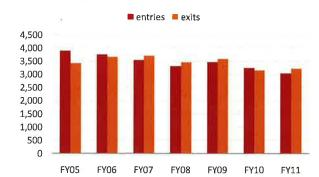


Reduction in the out-of-home care population in Nebraska has occurred at a rate less than the annual 4.5% reduction needed to achieve a 50% reduction (assuming a FY05 baseline). Given performance through FY11, if Nebraska continues to reduce its foster care population by at least 5.1% per year, the 2020 goal will be met.



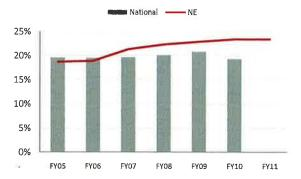
There has been an overall decrease of 19.7% since the FY05 baseline. The rate of children in out-of-home care (per 1,000 in the population) is an important benchmark because it controls for population changes. Overall, the rate has decreased considerably during the six year time period, however, it remains well above the national average.

Relationship Between Entries and Exits



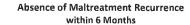
Entries and exits fluctuated in Nebraska during the six year time period; entries exceeded exits in FY05-FY06 and FY10, while there were more exits than entries in FY07-FY09 and during FY11.

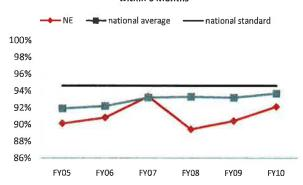
Children Re-Entering Care as Percent of All Entries



Since FY07, a percent of children re-entering care in Nebraska is higher than it is nationally.

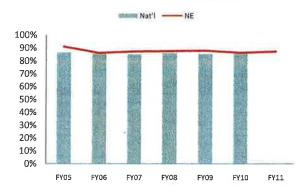
Produced by Data Advocacy





The absence of repeat maltreatment is an indicator of safety. The percent of children who did not experience repeat maltreatment in Nebraska is below both the national standard and the national average.

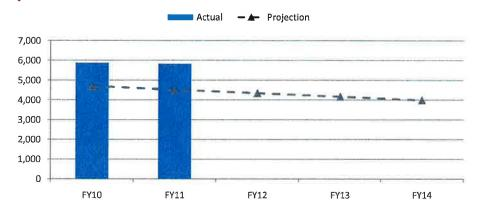
Percent of Children Exiting to Permanency



A slightly larger percent of children exit to permanency in Nebraska than do nationally.

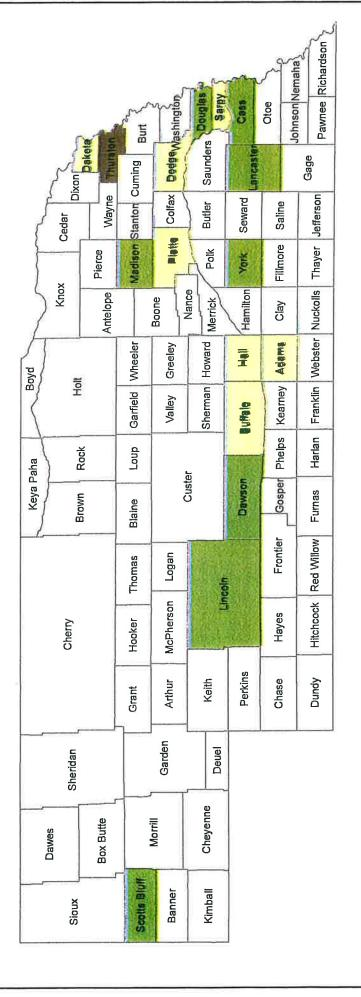
State Specific Outcome Measures, as outlined in the 2011 contractual agreement:

15% reduction in the number of children in out-of-home care from 9/30/2010 to 3/31/2014



 ${\it Data \, source \, (unless \, otherwise \, noted): AFCARS \, data \, sets, \, except \, maltreatment \, recurrence \, data \, which \, is \, from \, NCANDS}$

Nebraska Entry into Out-of-Home Care Rates by County, FY11 (Children Under 18 Years of Age)



Entry Rates

Per 1000 Children

Fewer than 30 Entries

0.1 - 6.5

6.6 - 13.9

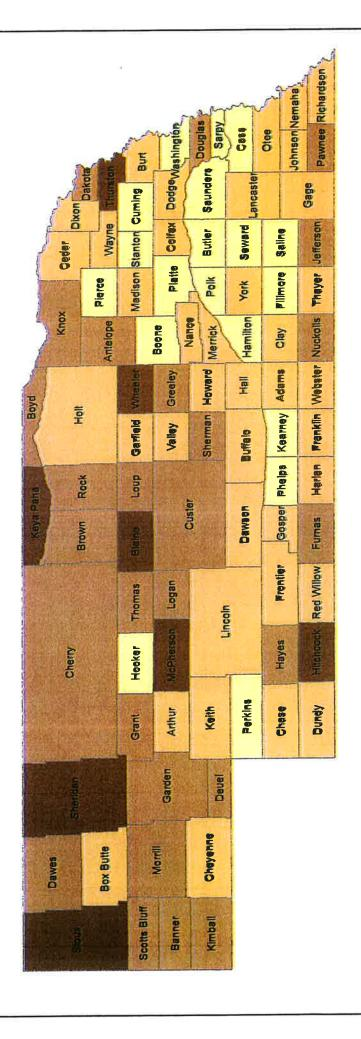
state entry rate

8.8

14.0 - 29.4

Source: AFCARS and Claritas Population Estimates Produced by Data Advocacy, Casey Family Programs 3/7/2012

Nebraska Children (0-17) Living in Poverty, 2010



Poverty Percentages

7.9% - 14.1%

14.2% = 19.9%

20% - 27.1%

27.2% - 37.4%

Statewide Poverty National Poverty

Source: U.S. Census Bureau (Poverty Estimates) Produced by Data Advocacy, Casey Family Programs 3/7/2012

| below the federal poverty level (0- 17) | Ig Victimization rate I (unique subs/ind child victims per 1,000 pop) FY10 | No repeat maltreatment | FY10 Entry Rate | % Change in Entries: most recent 2 years | FY10 in Care Rate (<18) | % Change # in Care: most recent 2 years (<18) | % of children claiming IV-E | 2010 % in relative care (<1.8) | 2010 % in congregate care (group, shelter, institution) (<18) | % in Congregate Care among ages 0- 10 (in care on 9/30/10) | 2010 % with APPLA as Case Plan Goal (<18) |
|---|--|---------------------------|--------------------|--|----------------------------|---|--------------------------------|-----------------------------------|---|--|---|
| 27.4% | | %8.8% | 2.7 | 5.8% | | -2.1% | | | 17.6% | 2.6% | 14.3% |
| 14.8% | | 95'88 | 4.9 | %8"E- | 10.0 | -3.2% | 46.5% | 24.8% | 2.0% | 1.1% | 2.7% |
| 25.0% | | 96.7% | 4.4 | | | 16.7% | | | 11,6% | | 8.2% |
| 27.3% | | 93.8% | 5.6 | -6.3% | | -1,1% | | | | | %8.9 |
| 22.09 | 8.1 | 93.2% | 3.4 | | | -14.4% | | 28.9% | 12.3% | 1.7% | 16.2% |
| 17.1% | | 95.7% | 4.6 | | | -12.0% | 32.5% | | | | 13.0% |
| 12.8% | | 92.6% | 0.0 | -8.7% | 5.5 | -17.2% | | | | | 21.0% |
| 31.1% | | 94.1% | 6.5 | -9.9% | | -15.6% | | | | | 8.3% |
| 17.85 | | 97.1% | 1.9 | -35.4% | 22 | -20.5% | | | | | 27.6% |
| 23.6% | % 12.4 | 92.8% | 3,4 | 13.7% | | 2.1% | 14.6% | 43.2% | 13.7% | | 7.1% |
| 25.09 | | | 2.1 | | | %6.9- | 45.6% | X | | | 8.5% |
| 14.79 | | | 3.4 | | | -25.3% | 35.3% | 0 | | | 2.5% |
| 19.8% | | | 33 | 1.9% | 0 | -5.1% | 60.3% | 26.9% | | 2 0% | 6.8% |
| 19.49 | 83 | | 1.6 | | | 1.9% | 33 1% | | | | 11 3% |
| 21 69 | | | 00 | | | 700 01 | | | | | LL.374 |
| 16 3% | | 70L UO | 7.3 | | | 701.0 | | | | | 20.0 |
| 10.10 | | 700 200 | 1 0 | -5.2% | | 2,576 | | | | | 12.2% |
| 10.17 | | 37.3% | 0.0 | | 19 | -4.4% | | | | | 7.4% |
| 1.02 | | 94.7% | 5.4 | | | -5.9% | | | | | 5.7% |
| 27.49 | 7.4 | 95.4% | 2.9 | | | -4.6% | | | 11.1% | | 6.9% |
| 18.29 | | 93.8% | 2.7 | | | -22.5% | | | | | 8.6% |
| 13.19 | | %9.96 | 2.1 | | | -19.5% | | | | | 13.9% |
| 14.49 | | 91.5% | 3.8 | | | -10.5% | | | | | 6.5% |
| 23.4% | 13.8 | 91.7% | 3.4 | -5.4% | | -15.0% | | | 12.9% | 0.7% | %8'9 |
| 15.09 | | %0.26 | 4.4 | | | -6.7% | | | | | 7.3% |
| 32.49 | | | 3.2 | | | 10.4% | | | | | 4.5% |
| 21.09 | | | 4.0 | | | 8.0% | | | | 4 7% | 8 1% |
| 21.19 | | | 4.3 | | | 8.1% | | | | | 7 2 2 |
| 24.69 | 9.6 | | 2.0 | 0.6% | | %2.6- | | | | | %2.0 |
| 15.79 | | | 5.3 | | | -14.0% | | | | | 7 8% |
| 10.89 | | 97.2% | 17 | | | %b bC- | 77 30 | | | Z 30% | 70001 |
| 21 602 | | ľ | 2.2 | | | 7070 | /OF CA | ľ | | 2.0% | TOBY |
| 27.0.7 | | 23.170 | 5.5 | -0.2.0 | | %T'C- | 40.1% | 1 | 7 | | 9.5% |
| 17.3% | 70.1 | 92.1% | 7.3 | -0.1% | | -4.4% | 16.5% | 22.5% | 19.9% | | 2.4% |
| 21.39 | | 94.5% | 4.2 | -4.5% | | -3.7% | 47.8% | | | | 8,0% |
| 14.39 | | 94.3% | 2.3 | %0'9- | | -17.3% | 20.3% | | | | 9.8% |
| 28.59 | | 91.7% | 3.4 | -19.5% | | -15.7% | 46.0% | | | | 2.6% |
| 21.59 | 17.4 | 87.7% | 2.7 | -14.6% | | -11.5% | 49.2% | | | 1.7% | 4.8% |
| 23.19 | | %0.56 | 3.3 | 13.8% | | 1.0% | %8'9% | | | 1.1% | 10.1% |
| 24.49 | | 94.1% | 4.6 | | | -5.9% | 46.8% | | | 3.4% | 5.4% |
| 21.7% | m/a | e/u | 5.5 | 5.7% | 6.5 | -1.3% | 49.6% | 26.0% | 4.3% | %8'0 | 16.5% |
| 18.9% | | 97.4% | 3.6 | | | -17.3% | 21.0% | | | 1.5% | 9.8% |
| , u | | 97.3% | 6.0 | -50.2% | | -29.3% | 11.2% | | | 89.6 | 15.4% |
| 19.9% | | 90.2% | 0.9 | -16.5% | 8.6 | -18.8% | 27.1% | | | 8:5% | 10,9% |
| 26.09 | | %8'96 | 3.1 | -21.0% | | -23,6% | 39.6% | | | 9.8% | 13.9% |
| 19.4% | 8.9 | 95.4% | 7.2 | 7.7% | 7.3 | -0,3% | 36.4% | | 21.5% | 6.7% | 11.6% |
| 25,9% | | %2'96 | 4.2 | 10.6% | | 14.2% | 31.8% | | | 0.8% | 0.4% |
| 25.7% | | 97.2% | 2.3 | 33.2% | | 13.1% | 50.4% | 29.3% | | 7.6% | %5 6 |
| 15.9% | | 93.1% | 2.6 | -1.1% | 3.1 | -1.1% | 36.9% | 20.5% | | 2.3% | 16.6% |
| 15.9% | | 98.4% | 4.3 | 19.7% | 7.0 | -5.4% | 47.6% | 14.9% | | 7.3% | 9 1% |
| 14.6% | 3.5 | %9.76 | 1.4 | -1 9% | 2.8 | %C PL- | 48 5% | 7.85 | 17.5% | 70C C | 793 CC |
| 187% | | %L 85 | 40 | 745 7 | O O | 13 5% | 700 00 | 70.00 | | 7,2,70 | 4 600 |
| 25.79 | | 95.6% | 7.3 | 11 2% | 10.0 | 767- | 35 26% | 32,378 | | %6.0 %6.0 | 4.0% |
| 19.0% | 25.5 | 76V V6 | 0 0 | 701 6 | | | 2000 | 0/1:01 | | 9/1.7 | 7.1.78 |
| | | | 1 | 19/4 /- | 7 | % F 7- | 22 0% | 30 70% | 12 00% | 1 16/ | /00 0 |

| | | _ | | | | | | | | | | | | | | | | | | | | | | | | | | | | | | | | | | | | | | | | | | | | | | ۸ ٦ | | hr ^= | ne | nt 4 | 4 |
|--|---------|--------|---------|----------|----------------|----------|----------|-------------|-------|----------|---------|---------|--------|----------|---------|---------|-------|--------|----------|-----------|-------|----------|-------|----------|-----------|-------------|----------|---------|-------------|-----------|---------|----------|----------|--------|------------|------------|--------|----------------|------------------|--------------|-------------|--------------|-------------|-----------|-----------|-------|-------|---------|----------|------------|---------------|---|-------------|
| FY10 # children aged out (ages 17-23) | | 5/7 | 44 | 654 | 294 | 4,558 | 593 | 464 | 189 | 94 | 1,341 | 568 | 115 | 96 | 845 | 361 | 495 | 451 | 768 | 244 | 130 | 761 | 1,012 | 206 | 607 | 79 | 395 | 94 | 545 | 89 | 49 | 26,943 | 301 | 251 | 299 | 94 | 1,366 | 1,331 | 5/6 | 272 | 0/0 | 111 | 362 | 82 | 555 | 1,530 | 204 | A196 | 780 | 440 | 959 | 449 | 371 |
| Of all FY10 exits: % Aged Out | | 10.U% | 5.1% | 9.2% | 8.0% | 14.1% | 10.2% | 17.9% | 24.6% | 21.0% | 9.4% | 9.1% | %9.6 | 7.3% | 19.9% | 4.2% | 11.2% | 14.3% | 15.4% | %1.9 | 15.7% | 21.1% | 17.1% | %6.6 | 10.8% | 3.8% | 8 6% | 10.9% | 11.6% | 9.6% | 8:6 | 11.0% | %8'6 | %6'8 | 6.2% | 5.2% | 11.1% | 15.9% | 7.470 | 3.0% | 762.0 | %6 8 %6 8 | 9.7% | %0.9 | 9.1% | 11.3% | 10.0% | 14.8% | 25.6% | 8.5% | 2.2% | 10.4% | 3 8% |
| Of all FY10 exits: % (| 200 | 0.0% | 4.0% | 8,1% | 2.5% | 6.5% | 3.8% | 85.6 | 9.4% | 17.7% | 24.1% | 7.1% | 7.4% | %6.9 | 7.3% | 10.5% | 6.2% | 7.5% | 0.7% | 1.4% | 7.8% | 1.2% | 4.5% | 3.6% | 9.2% | 4.3% | 4.8% | 4.4% | 12.7% | %0.0 | 5.1% | 6.4% | %8'8 | 2.8% | 4.7% | %6.0 | %0.0 | 1 1 100 | 7 707 1 | %b & | 0.0% | 7.5% | 1.6% | 5.5% | 1.6% | 1.9% | 8.4% | 7.8% | %0.0 | 10.0% | 2.3% | 8.7% | 1/00 3 |
| Of all FY10 exits: % adopted | 707 04 | 19.4% | 37.4% | 28.7% | 15.6% | 18.5% | 15.2% | 21.5% | 16.9% | 14.8% | 23,2% | 18.3% | 17.1% | 23.1% | 28.3% | 16.7% | 17.0% | 21.7% | 15.0% | 17.6% | 32.4% | 20.0% | 11.9% | 27.9% | 11.0% | 16.2% | 24.1% | 21.1% | 27.3% | 12.1% | 30.6% | 20.8% | 13.4% | 22.8% | 76.8% | 22.8% | 17.0% | 75.7% 15.7% | 70 40 | 22.7% | 11 3% | 14.6% | 14.0% | 9.4% | 16 0% | 34.3% | 27.0% | 24.3% | 23.1% | 30.2% | 22.4% | 16.1% | 1/02 2 |
| Of all FY10 exits: % reunified/perm relative | /80 23 | 00.070 | %5'05 | 20.0% | /3.4% | 56.7% | 65.9% | 45.3% | 47.6% | 42.0% | 43.1% | 63.0% | 64.3% | 61.1% | 42.5% | 62.5% | 65.5% | 53.8% | 68.2% | 73.3% | 43.6% | 25.4% | %5'29 | 23.9% | %2'59 | 73,1% | 29.8% | %E'09 | 46,8% | 67.2% | | | 63.9% | | | | | 62.1% 12.1% | 27.2.00 64.0% | 55.7% | 85.4% | 63.2% | 74.1% | %69"09 | 71.6% | 51.3% | 49.3% | 26.6% | 47.6% | 20.3% | %9"29 | 62.2% | 1/00 32 |
| % re-entering care within 12 months (of those reunified, 2010 C1.4) | 194.6 | 1.170 | 6.8% | 17.8% | 11.1% | 12.6% | 13.4% | 12.6% | 12.1% | 7.1% | 14.1% | 6.1% | 13.4% | 11.0% | %9.6 | 11.1% | 16.0% | 8.8% | 12.2% | %8'6 | 12.0% | 13.4% | 15.3% | 3.8% | 24.5% | 7.2% | 10.9% | 15.1% | 2.0% | 13.3% | 20.8% | 12.4% | 12.9% | 6.8% | 10.2% | 8.4% | 14.3% | 13.0% | 13.0% | 25.7% | 1.4% | 23.4% | 8 3% | 16.8% | 13.5% | 5.2% | 11.7% | 18.4% | 3.2% | 15.6% | 15.3% | 17.9% | 1 / 1/1/2 1 |
| % achieving perm the following year (among those already in care 2 years or more. 2010 c3.1) | п | 700 00 | %A XF | 83.68 | 78.9% 8.8% | 22.0% | 725.0% | 21.5% | 20.2% | 18.0% | 36,3% | 38.8% | 36.8% | 49.2% | 20.4% | 34.4% | 27.9% | 30.5% | 29.8% | 38.3% | 29.0% | 19.3% | 22.9% | 32.2% | 21.2% | 33.9% | 29.3% | 76.0% | 31.1% | 23.8% | 32.4% | 30.8% | 37.7% | 40.1% | 38.2% | 42.5% | 72.00 | 70V 05 | 35.3% | 39.5% | 7.3% | 24.5% | 26.4% | 24.3% | 44.1% | 27.9% | 13.5% | 28.9% | 22.0% | 31.8% | 44.8% | 31.8% | 30 LW 1 |
| % reunified in 12 months (2010 c1.3 entry cohort) | 700 11 | 794 66 | 32.1% | 30.2% | 92779 | 40,0% | 26.7% | 36.3% | 29.7% | 36.4% | 36.8% | 44.9% | 45.7% | 26.7% | 16.6% | 42.6% | 44.6% | 34.3% | 47.5% | 49.0% | 30.0% | 26.4% | 50.4% | 22.7% | 27.0% | 48.3% | 34.7% | 32.1% | 23.6% | 34.4% | 48.2% | 40.5% | 41.7% | 43.8% | 45.2% | 36.9% | 39.8% | 30 897 | 42 9% | 45.8% | 11.7% | 43.5% | 62.3% | 47.0% | 25.8% | 30.0% | 32.6% | 35.9% | 29.9% | 31.0% | 48.5% | 46.1% | 1 2 400 |
| C4.1: In care <1yr but >8 days, % with two or fewer placements | 79.5 | 200 | C.L. | 80.1 | TC | 82.2 | 7.88 | 86.3 | 77.6 | 84.0 | 85.0 | 73.4 | 200 | S 80 5 | 81.0 | 87.5 | 87.1 | 82.1 | 87.9 | 76.8 | 88.3 | 87.8 | 74.1 | 84.3 | 85.2 | 80.9 | 78.7 | 85.5 | 92.1 | 82.9 | 82.9 | n/a | 84.9 | 82.9 | 85.6 | 82.3 | 7.69 | 20.0 | 87.4 | 85.3 | 6.99 | 86.2 | 76.8 | 86.1 | 80.7 | 84.0 | 80.9 | 69.7 | 86.6 | 85.5 | 87.4 | E C C C C C C C C C C C C C C C C C C C | NA PA |
| FY10 % in care ages 18-21 (reported in AFCARS) | A 4% | 797 6 | 2.470 | 0.0% | 200 | 4.0% | 77.57 | %/'0 | 24.3% | 1.6% | 0,2% | %0.0 | 0.2% | 0.1% | 14.8% | 1.9% | 1.5% | 0.6% | 2.0% | 0.1% | 0.5% | 1.9% | 0.1% | 6.2% | 1.4% | 5.2% | 9.3% | 0.8% | 4.1% | 3.4% | 8.2% | 4.5% | 7.5% | 0.3% | 3.6% | 0.1% | 13.7% | %1.C | 2.5% | %6.6 | 7.5% | 9.3% | %6.0 | 1.3% | 2.7% | %0.0 | 7.9% | 2.5% | 2.7% | 2.1% | 1.9% | 7.6% | TANTON A |
| FY10 % in care ages 13-17 | %U ≿≿ | 20.00 | 20.3% | 20.1% | 20.02 20.02 | 36.2% | %C.65 | 45.3% | 28.2% | 45.2% | 25.3% | 33.5% | 30.6% | 27.3% | 21.3% | 26.5% | 39.7% | 34.4% | 38.4% | 26.9% | 27.5% | 42.8% | 44.3% | 31.5% | 45.2% | 27.3% | 28.1% | 23.6% | 28.3% | 45.1% | 38.6% | 31.7% | 38.9% | 21,6% | 79.00 | 20.9% | 3E 20/ | 19 1% | 24.5% | 36.1% | 38.9% | 42.3% | 33.7% | 23.9% | 43.9% | 23.0% | 39.8% | 48.7% | 43.0% | 23.1% | 38.9% | 34.2% | 10/2 17/ |
| FY10 % in care ages 6-12 | 28.4% | 23 207 | 707.00 | 20.470 | 2000 | 20.0% | 19.4% | %8.77 | 24.3% | %T.57 | %1.12 | 27.8% | 30.1% | 33,4% | 27.1% | 29.6% | 74.4% | 29.9% | 25.9% | 29.4% | 25.7% | 26.5% | 25.6% | 25.8% | 24.7% | 29.9% | 27.1% | 34.8% | 28.9% | 25.0% | 24.5% | 27.3% | 23.0% | 32.6% | 24.9% | 35.3% | 75.70 | 33.7% | 30.9% | 22.4% | 33.9% | 20.4% | 29.7% | 33.5% | 23.9% | 31.4% | 23.0% | 22.6% | 27.3% | 28.7% | 26.0% | 27.1% | INCC/ |
| FY10 % in care ages 0-5 | 34 7% | 73 0% | 702 37 | 73.0% | 78C CC | 33.2% | 20.0% | 31.2% | 73.2% | 28.U% | 46.8% | 38.7% | 35.2% | 26.00% | 20.0% | 42.1% | 34.4% | 35.1% | 33.7% | 43.6% | 46.2% | 28.8% | 30.1% | 36.5% | 28.7% | 37.5% | 35.6% | 40.7% | 38.7% | 76.5% | 28.6% | 36.6% | 30.6% | 45.5% | 44.8% | 42.5% | 38 7% | 47.1% | 39.2% | 31.6% | 19.7% | 28.0% | 35.8% | 41.3% | 29.4% | 45.6% | 29.3% | 23.3% | 27.0% | 46.1% | 33.2% | 35.2% | 10/4:07 |
| State Name | Alabama | Alacka | Arizona | Arkancac | California | Colorado | Colorado | Connecticut | קר. | Delaware | riorida | Georgia | Dawaii | Illinoir | cacipal | Indiana | lowa | Kansas | Kentucky | Louisiana | Maine | Maryland | Mass | Michigan | Minnesota | Mississippi | Missouri | Montana | N. Carolina | N. Dakota | N. Hamp | National | Nebraska | Vevada | New Jersey | New Mexico | Obio | Oklahoma | Oregon | Pennsylvania | Puerto Rico | Rhode Island | 5. Carolina | S. Dakota | Tennessee | Texas | Utah | Vermont | Virginia | Washington | west virginia | Wisconsing | V VOIDE IN |

Nebraska DHHS Children & Family Services IV-E Demonstration Project, Penetration Rate Sub-Committee July 2012

| | Elig | ibility fo | r Another I | Reason | | | |
|-------------------------|-----------------|------------|-------------|-------------|---------|--------------------|--|
| | Source | Non-IV | -E Report J | uly 2, 2012 | | | |
| Current Placement | (All) | | | | | | |
| | | | | | | | |
| | Column Labels 🛂 | | | | | | |
| Values | Central | Eastern | Northern | Southeast | Western | Grand Total | |
| Count of Youth | 120 | 468 | 89 | 249 | 92 | 1018 | |
| Contrary to the Welfare | 22.5% | 8.8% | 32.6% | 12.9% | 14.1% | 13.9% | |
| Reasonable Efforts | 31.7% | 10.3% | 27.0% | 18.5% | 22.8% | 17.4% | |
| No Permanency Hearing | 11.7% | 29.7% | 9.0% | 8.4% | 3.3% | 18.2% | |
| Age | 0.8% | 2.4% | 0.0% | 1.6% | 1.1% | 1.7% | |
| Placement Facility | 50.8% | 48.7% | 43.8% | 57.4% | 70.7% | 52.7% | |
| School Attendance | 0.8% | 0.6% | 0.0% | 0.0% | 0.0% | 0.4% | |
| SSI | 6.7% | 11.1% | 13.5% | 12.4% | 15.2% | 11.5% | |

Source: N-FOCUS, August 2012

Nebraska DHHS, Children & Family Services IV-E Eligibility and Reasons for Ineligibility with Trend Lines January – July 2012

| Row Labels | 01/02/2012 | 02/06/2012 | 03/05/2012 | 04/02/2012 | 05/07/2012 | 06/04/2012 | 07/02/2012 | |
|---------------|------------|------------|------------|------------|------------|------------|------------|----------|
| IV-E | | | | | | | | |
| Number | 1324 | 1379 | 1408 | 1399 | 1404 | 1401 | 1327 | |
| Percent | 33.11% | 33.99% | 33.71% | 33.43% | 33.34% | 34.09% | 33.22% | ✓ |
| Non IV-E | | | | | | | | |
| Number | 2675 | 2678 | 2769 | 2786 | 2807 | 2709 | 2667 | _ |
| Percent | 66.89% | 66.01% | 66.29% | 66.57% | 66.66% | 65.91% | 66.78% | |
| Total Number | 3999 | 4057 | 4177 | 4185 | 4211 | 4110 | 3994 | |
| Total Percent | 100.00% | 100.00% | 100.00% | 100.00% | 100.00% | 100.00% | 100.00% | |

| | Column Lab 🔨 | | | | | | | Trend |
|--------------------------------------|--------------|------------|------------|------------|------------|------------|------------|------------|
| Values | 01/02/2012 | 02/06/2012 | 03/05/2012 | 04/02/2012 | 05/07/2012 | 06/04/2012 | 07/02/2012 | |
| Number of Youth | 2675 | 2678 | 2769 | 2786 | 2807 | 2709 | 2667 | > |
| Contrary to Welfare Fails | 438 | 395 | 392 | 372 | 364 | 357 | 352 | |
| Contrary to Welfare Percent | 16% | 15% | 14% | 13% | 13% | 13% | 13% | |
| Reasonable Efforts Fails | 509 | 493 | 478 | 464 | 468 | 458 | 447 | 1 |
| Reasonable Effort Percent | 19% | 18% | 17% | 17% | 17% | 17% | 17% | |
| No Permanency Finding Fails | 202 | 190 | 195 | 207 | 201 | 198 | 187 | 5 |
| No Permanency Finding Percent | 8% | 7% | 7% | 7% | 7% | 7% | 7% | \ |
| Deprivation Fails | 548 | 540 | 588 | 594 | 585 | 575 | 553 | 5 |
| Deprivation Percent | 20% | 20% | 21% | 21% | 21% | 21% | 21% | ~~ |
| Income Fails | 1509 | 1537 | 1579 | 1592 | 1620 | 1587 | 1566 | |
| Income Percent | 56% | 57% | 57% | 57% | 58% | 59% | 59% | ~ |
| Placement Facility Fails | 802 | 798 | 844 | 837 | 830 | 782 | 759 | 5 |
| Placement Facility Percent | 30% | 30% | 30% | 30% | 30% | 29% | 28% | { |
| Specified Relative Fails | 78 | 75 | 77 | 81 | 83 | 84 | 86 | / |
| Specified Relative Percent | 3% | 3% | 3% | 3% | 3% | 3% | 3% | _ |
| School Attendance Fails | 57 | 38 | 28 | 19 | 11 | 6 | 6 | |
| Age Related Details Fails | 19 | 33 | 35 | 37 | 36 | 35 | 27 | |
| Age Related Details Percent | 1% | 1% | 1% | 1% | 1% | 1% | 1% | 1 |
| Undocumented Alien Fails | 17 | 24 | 22 | 17 | 22 | 15 | 18 | ^ |
| Undocumented Alien Percent | 1% | 1% | 1% | 1% | 1% | 1% | 1% | ^ ~ |
| SSI Income Fails | 170 | 180 | 176 | 183 | 190 | 189 | 187 | ~ |
| SSI Income Percent | 6% | 7% | 6% | 7% | 7% | 7% | 7% | ~ |

Source: N-FOCUS, August 2012

Nebraska DHHS, IV-E Demonstration Project, Penetration Rate Sub-Committee Eligiblity

| | IV-E | Non IV-E | Grand Total |
|--------------------------------|---------------|---------------|----------------|
| Central | | | |
| Both OJS and HHS Ward # | 0 | 5 | 5 |
| % | 0.00% | 100.00% | 100.00% |
| HHS Ward | | | |
| # | 108 | 215 | 323 |
| % HHS-OJS Ward | 33.44% | 66.56% | 100.00% |
| # | 4 | 97 | 101 |
| % | 3.96% | 96.04% | 100.00% |
| Central # | 112 | 317 | 429 |
| Central % Eastern | 26.11% | 73.89% | 100.00% |
| Both OJS and HHS Ward | | | |
| # | 6 | 23 | 29 |
| % HHS Ward | 20.69% | 79.31% | 100.00% |
| # | 572 | 839 | 1411 |
| % | 40.54% | 59.46% | 100.00% |
| HHS-OJS Ward | | | |
| # % | 7.02% | 225 92.98% | 242 100.00% |
| Vol. Placement Agreement | 1.02% | 92.90% | 100.00% |
| # | 9 | 15 | 24 |
| % | 37.50% | 62.50% | 100.00% |
| Eastern # Eastern % | 604 | 1102 | 1706 |
| Northern | 35.40% | 64.60% | 100.00% |
| Both OJS and HHS Ward | | | |
| # | 0 | 3 | 3 |
| % HHS Ward | 0.00% | 100.00% | 100.00% |
| # | 137 | 206 | 343 |
| % | 39.94% | 60.06% | 100.00% |
| HHS-OJS Ward | | | |
| # % | 0.97% | 99.03% | 103 100.00% |
| Police Hold | 0.97 % | 99.0370 | 100.00% |
| # | 0 | 1 | 1 |
| % | 0.00% | 100.00% | 100.00% |
| Northern # Northern % | 138 30.67% | 312 69.33% | 450 100.00% |
| Southeast | 30.07 70 | 03.3370 | 100.0070 |
| Both OJS and HHS Ward | | | |
| # | 16 | 33 | 49 |
| % | 32.65% | 67.35% | 100.00% |
| HHS Ward # | 344 | 405 | 749 |
| % | 45.93% | 54.07% | 100.00% |
| HHS-OJS Ward | | | |
| # | 13 | 206 | 219 |
| % Vol. Placement Agreement | 5.94% | 94.06% | 100.00% |
| Vol. Placement Agreement # | 2 | 1 | 3 |
| % | 66.67% | 33.33% | 100.00% |
| Southeast # | 375 | 645 | 1020 |
| Southeast % | 36.76% | 63.24% | 100.00% |
| Western Both OJS and HHS Ward | | | |
| # | 0 | 5 | 5 |
| % | 0.00% | 100.00% | 100.00% |
| HHS Ward | | | |
| # 0/. | 92 | 213 | 100.00% |
| % HHS-OJS Ward | 30.16% | 69.84% | 100.00% |
| # | 4 | 73 | 77 |
| % | 5.19% | 94.81% | 100.00% |
| Vol. Placement Agreement | | | |
| # % | 100.00% | 0 00% | 100.00% |
| Western # | 100.00% 98 | 0.00% 291 | 389 |
| Western % | 25.19% | 74.81% | 100.00% |
| Total # | 1327 | 2667 | 3994 |
| Total % | 33.22% | 66.78% | 100.00% |

Source: N-FOCUS, August 2012

| | Central | Eastern | Northern | Southeast | Western | State |
|-------------------------|---------|---------|----------|-----------|---------|-------|
| Youth | 317 | 1102 | 312 | 645 | 291 | 2667 |
| Reasonable Efforts | 102 | 120 | 83 | 99 | 43 | 447 |
| Reasonable Efforts % | 32% | 11% | 27% | 15% | 15% | 17% |
| Contrary to Welfare | 65 | 92 | 80 | 84 | 31 | 352 |
| Contrary to Welfare % | 21% | 8% | 26% | 13% | 11% | 13% |
| Permanency Hearing | 14 | 141 | 8 | 21 | 3 | 187 |
| No Permanency Finding % | 4% | 13% | 3% | 3% | 1% | 7% |
| Deprivation | 64 | 222 | 82 | 108 | 77 | 553 |
| Deprivation % | 20% | 20% | 26% | 17% | 26% | 21% |
| Income | 190 | 589 | 208 | 383 | 196 | 1566 |
| Income % | 60% | 53% | 67% | 59% | 67% | 59% |
| Placement Facility | 83 | 307 | 62 | 209 | 98 | 759 |
| Placement Facility % | 26% | 28% | 20% | 32% | 34% | 28% |
| Resources | 0 | 0 | 0 | 0 | 0 | 0 |
| Resources % | 0% | 0% | 0% | 0% | 0% | 0% |
| School Attendance | 1 | 4 | 0 | 1 | 0 | 6 |
| School Attendance % | 0% | 0% | 0% | 0% | 0% | 0% |
| Specified Relative | 13 | 31 | 10 | 27 | 5 | 86 |
| Specified Relative % | 4% | 3% | 3% | 4% | 2% | 3% |
| SSI Income | 20 | 71 | 20 | 49 | 27 | 187 |
| SSI Income % | 6% | 6% | 6% | 8% | 9% | 7% |
| Undocumented Alien | 0 | 14 | 2 | 2 | 0 | 18 |
| Undocumented Alien % | 0% | 1% | 1% | 0% | 0% | 1% |
| Age Related Details | 2 | 15 | 1 | 8 | 1 | 27 |
| Age Related Details % | 1% | 1% | 0% | 1% | 0% | 1% |